

DMSFTM

Double Monolithic Stationary Flow



- Improve plant uptime and reduce maintenance costs
- World-leading barrier fluid pumping and seal face cooling
- Designed to withstand barrier and process pressure fluctuations
- Internationally patented design

Our purpose is to give our customers such exceptional service that they need never consider alternative sources of supply.

DMSF™ — High Performance Sealing Solution

AESSEAL® is a leading global specialist in the design and manufacture of mechanical seals, bearing protectors and seal support systems.

The company sets new standards in reliability, performance, service and cost. Service has been the key to the success of AESSEAL® and is at the core of the company purpose statement — 'to give our customers such exceptional service that they need never consider alternative sources of supply.' Through continuous investment, unique modular technology and an unparalleled dedication to customer service we aim to constantly exceed expectation.

Industry leading modular design is proven to decrease costs and increase equipment uptime.

The AESSEAL® DMSF™ range of double cartridge mechanical seals has been designed as a high performance sealing solution for arduous applications.

The current range of DMSF™ mechanical seals is the result of over 3 years extensive evaluation and development. AESSEAL® believes that the DMSF™ is the most technologically advanced mechanical seal in its class. The DMSF™ is not a replacement for the highly successful CDSA™ range. The unique DMSFTM design features extend the range of applications that can be sealed by AESSEAL® products.

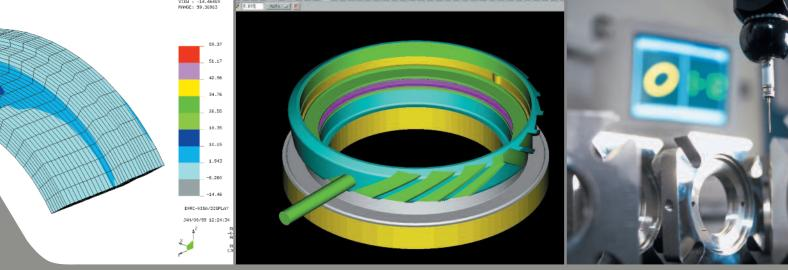
The DMSF™ is part of the AESSEAL® modular sealing system. This, combined with extensive inventory levels, ensures that any standard seal in any size or material combination is available for immediate despatch. This means you can get an application specific seal quickly and therefore hold less inventory.

AESSEAL Global Technology Centre



Extensive AESSEAL® test facilities





Finite Element Analysis computer simulation (left), Manufacturing Verification Animation (centre), CNC CMM inspection (right)

DMSF™ — Design and Development

The DMSF™ seal design was created as a result of a request from a major AESSEAL® customer who required a set of seal design features which was not satisfied by one existing AESSEAL® product.

The design evolved after a comprehensive market review of existing seal designs and best engineering practice. Inevitably, as with the majority of our designs, new and novel patented features were developed, helping to ensure that the final product would excel in some of the most difficult and arduous applications found on-site.

Thorough design simulation using Computer Aided Engineering (CAE) and Finite Element Analysis (FEA) was conducted prior to physical tests. This computer evaluation helped to increase the reliability of the prototypes and reduce the seal development time.



DMSF™ — Design Features

Monolithic Seal Faces

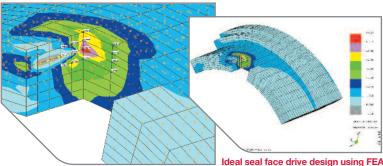
All seal faces are of monolithic, one piece, construction and therefore are less likely to distort in high and low temperature applications.

Double Hydraulically Balanced Seal Faces

Inboard seal faces are **double balanced** helping to ensure excellent sealing at high or low barrier to process pressure differentials. Double pressure balanced inboard seal faces minimize seal face distortion and help to ensure stable fluid film conditions between the seal faces.

Reliable Face Drive Mechanism

Finite Element Analysis has been used to optimize seal face drive. Precise, solid machined drive lugs/pins reduce drive slop between the drive ring and seal face. This is beneficial on equipment start-up / shut-down when using monolithic brittle face materials such as Silicon Carbide or Carbon.



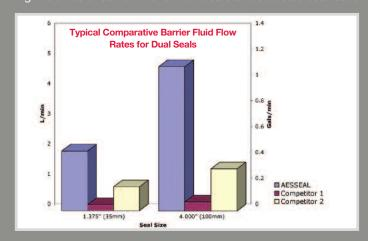
Seal Face Heat Generation

Some seal designs use a modular 'wide' running seal face in both inboard and outboard positions. All outboard DMSFTM seal faces are 'thin-faced'. This ensures minimal outboard heat generation, which minimizes the 'heat dump' requirements of the seal support system.




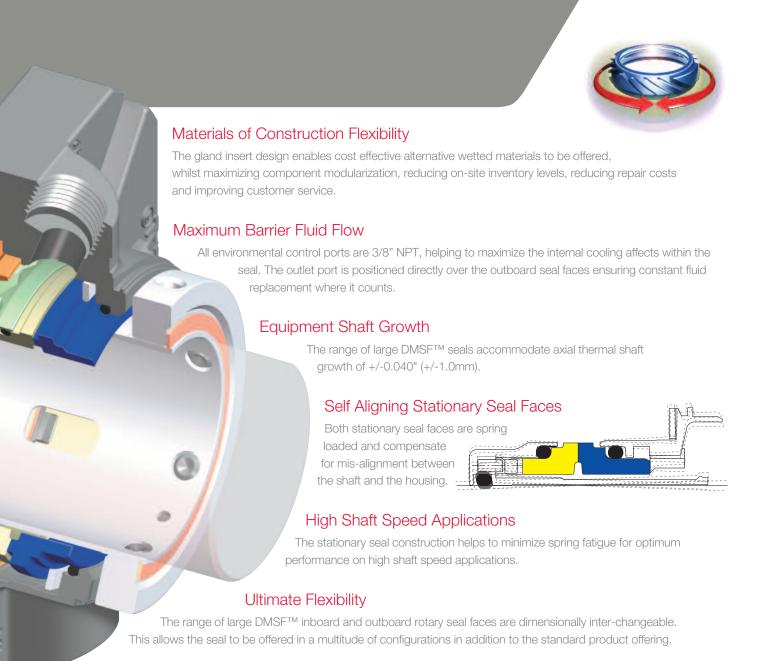
DMSF™ — a unique >bi-directional< pumping ring

Unique Barrier Pumping Design — The unique, patented, bi-directional, integral pumping design delivers high volumes of barrier fluid to the inboard and outboard seal faces.





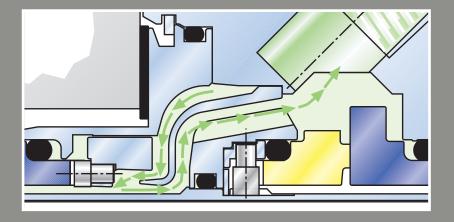




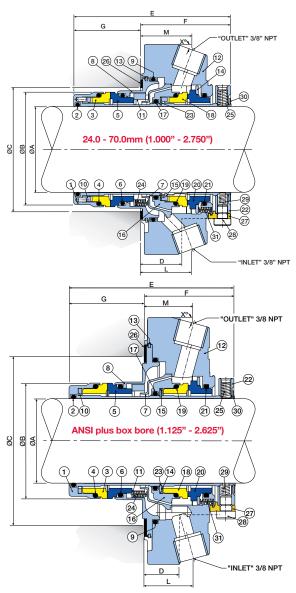
DMSF™ — unique >directed< barrier fluid

Inboard Seal Face Cooling — The majority of Flow Induced mechanical seal designs create a churning action with little or no barrier fluid flow. This has a limited effect on seal face cooling.

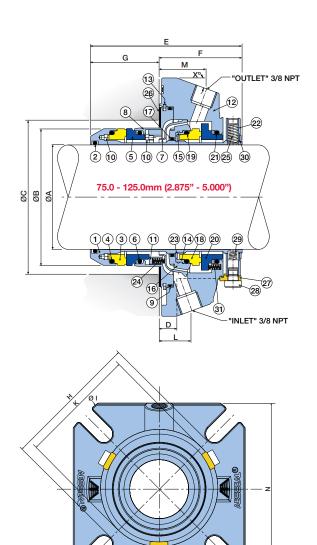
The DMSF™ has a stationary deflector which directs barrier fluid underneath the inboard faces ensuring constant barrier fluid replacement at the hottest and most important point on all mechanical seal designs.



DMSF™ — Technical Information



| Item | Description | Material |
|------|----------------------------------|---------------------------------|
| 1 | Sleeve | 316L SS |
| 2 | Sleeve O Ring | Viton® / EPR / Kalrez® / Aflas® |
| 3 | Internal Rotary Face | Carbon / SiC / TC |
| 4 | Internal Rotary Face O Ring | Viton® / EPR / Kalrez® / Aflas® |
| - 5 | Internal Stationary Face | Carbon / SiC / TC |
| 6 | Internal Stationary Face O Ring | Viton® / EPR / Kalrez® / Aflas® |
| 7 | Deflector | 316L SS |
| 8 | Gland Insert | 316L SS |
| 9 | Gland Insert O Ring | Viton® / EPR / Kalrez® / Aflas® |
| 10 | Internal Drive Ring/Pin | Stainless Steel |
| 11 | Internal Spring Plate | 316L SS |
| 12 | Gland | 316 SS |
| 13 | Gland Insert Snap Ring | Stainless Steel |
| 14 | External Drive Ring/Spring Plate | 316L SS |
| 15 | External Drive Ring/Pin | Stainless Steel |
| 16 | External Rotary Holder | 316L SS |
| 17 | External Rotary Holder O Ring | Viton® / EPR / Kalrez® / Aflas® |
| 18 | External Rotary Face | Carbon / SiC / TC |
| _ 19 | External Rotary Face O Ring | Viton® / EPR / Kalrez® / Aflas® |
| 20 | External Stationary Face | Carbon / SiC / TC |
| 21 | External Stationary Face O Ring | Viton® / EPR / Kalrez® / Aflas® |
| _ 22 | Clamp Ring | 316L SS |
| 23 | Circlip | Stainless Steel |
| 24 | Springs | Alloy 276 |
| _ 25 | Drive Screws | Stainless Steel |
| 26 | Gasket | AF1 / GFT |
| 27 | Setting Clips | Brass |
| 28 | Setting Clip Screws | Stainless Steel |
| 29 | Anti-tamper Screws | Stainless Steel |
| 30 | Circlip | Stainless Steel |
| 31 | Springs | Alloy 276 |





Standard ISO / ANSI box bore gland format

Standard ISO / ANSI Box Bore 24.0mm - 70mm (1.000" - 2.750")

| Seal | | ~- | Ø | iC | _ | _ | | _ | | ~. | | ., | | | | Χ° |
|-------|-------|-------|-------|-------|-------|-------|-------|-------|-------|-------|-------|-------|-------|-------|-------|-----|
| Size | ØA | ØB | Min | Max | D | E | F | G | Н | ØI | J | K | L | М | N | |
| 24.0 | 24.0 | 40.8 | 43.0 | 48.0 | 19.2 | 92.0 | 53.1 | 38.9 | 57.7 | 105.0 | 14.0 | 50.4 | 28.2 | 29.2 | 99.0 | 20° |
| 25.0 | 25.0 | 41.8 | 44.0 | 51.0 | 19.2 | 92.0 | 53.1 | 38.9 | 62.0 | 105.0 | 14.0 | 51.0 | 27.8 | 29.2 | 99.0 | 20° |
| 28.0 | 28.0 | 45.4 | 47.0 | 54.0 | 19.2 | 92.0 | 53.1 | 38.9 | 65.0 | 111.0 | 14.0 | 55.5 | 27.5 | 29.4 | 101.6 | 20° |
| 30.0 | 30.0 | 46.8 | 49.0 | 54.0 | 19.2 | 92.0 | 53.1 | 38.9 | 64.6 | 105.0 | 14.0 | 56.4 | 27.4 | 29.7 | 97.8 | 20° |
| 32.0 | 32.0 | 49.8 | 51.0 | 57.0 | 21.5 | 92.0 | 53.1 | 38.9 | 66.5 | 105.0 | 14.0 | 59.4 | 28.4 | 30.9 | 99.0 | 25° |
| 33.0 | 33.0 | 49.8 | 51.0 | 57.0 | 21.5 | 92.0 | 53.1 | 38.9 | 66.5 | 105.0 | 14.0 | 59.4 | 28.4 | 30.9 | 99.0 | 25° |
| 35.0 | 35.0 | 51.8 | 53.0 | 59.0 | 20.7 | 92.0 | 53.1 | 38.9 | 68.5 | 120.0 | 14.0 | 61.4 | 29.3 | 29.3 | 104.1 | 15° |
| 38.0 | 38.0 | 55.7 | 57.0 | 69.9 | 21.3 | 92.0 | 53.1 | 38.9 | 80.7 | 135.0 | 14.0 | 70.8 | 30.1 | 30.1 | 114.3 | 20° |
| 40.0 | 40.0 | 57.6 | 59.0 | 70.5 | 21.3 | 93.2 | 53.1 | 40.1 | 80.7 | 135.0 | 14.0 | 70.8 | 30.1 | 30.1 | 114.3 | 20° |
| 43.0 | 43.0 | 58.6 | 61.0 | 70.5 | 21.3 | 93.2 | 53.1 | 40.1 | 80.7 | 135.0 | 14.0 | 70.8 | 26.7 | 29.8 | 114.3 | 15° |
| 45.0 | 45.0 | 62.0 | 64.0 | 75.0 | 21.9 | 93.2 | 53.1 | 40.1 | 84.6 | 139.0 | 14.0 | 73.8 | 30.5 | 30.5 | 117.5 | 20° |
| 48.0 | 48.0 | 65.2 | 66.6 | 74.6 | 21.3 | 93.2 | 53.1 | 40.1 | 83.7 | 139.0 | 14.0 | 75.7 | 29.3 | 29.9 | 117.5 | 20° |
| 50.0 | 50.0 | 68.0 | 70.0 | 78.0 | 21.6 | 93.2 | 53.1 | 40.1 | 87.6 | 150.0 | 17.5 | 78.9 | 30.5 | 30.5 | 124.5 | 20° |
| 53.0 | 53.0 | 71.6 | 73.0 | 87.0 | 21.3 | 93.2 | 53.1 | 40.1 | 97.0 | 150.0 | 17.5 | 85.0 | 25.7 | 29.5 | 136.5 | 15° |
| 55.0 | 55.0 | 71.6 | 73.0 | 87.0 | 21.3 | 93.2 | 53.1 | 40.1 | 97.0 | 150.0 | 17.5 | 85.0 | 25.7 | 29.5 | 136.5 | 15° |
| 58.0 | 58.0 | 74.7 | 76.2 | 92.0 | 21.3 | 93.2 | 53.1 | 40.1 | 102.4 | 150.0 | 17.5 | 88.0 | 30.1 | 30.1 | 139.7 | 20° |
| 60.0 | 60.0 | 77.9 | 80.0 | 92.0 | 21.6 | 93.2 | 53.1 | 40.1 | 102.4 | 164.5 | 17.5 | 88.0 | 30.5 | 30.5 | 139.7 | 20° |
| 63.0 | 63.0 | 81.1 | 83.0 | 98.5 | 21.6 | 93.2 | 53.1 | 40.1 | 108.7 | 171.0 | 17.5 | 94.4 | 29.8 | 29.8 | 147.3 | 15° |
| 65.0 | 65.0 | 84.3 | 86.0 | 98.5 | 21.3 | 93.2 | 53.1 | 40.1 | 108.7 | 171.0 | 17.5 | 94.4 | 29.4 | 29.4 | 147.3 | 15° |
| 70.0 | 70.0 | 87.4 | 89.0 | 100.0 | 21.3 | 93.2 | 53.1 | 40.1 | 112.0 | 180.5 | 17.5 | 98.3 | 29.7 | 29.7 | 152.4 | 20° |
| 1.000 | 1.000 | 1.646 | 1.750 | 2.000 | 0.755 | 3.622 | 2.091 | 1.531 | 2.441 | 4.134 | 0.551 | 2.008 | 1.093 | 1.150 | 3.900 | 20° |
| 1.125 | 1.125 | 1.786 | 1.875 | 2.125 | 0.755 | 3.622 | 2.091 | 1.531 | 2.559 | 4.375 | 0.551 | 2.183 | 1.084 | 1.159 | 4.000 | 20° |
| 1.250 | 1.250 | 1.961 | 2.000 | 2.250 | 0.847 | 3.622 | 2.091 | 1.531 | 2.618 | 4.134 | 0.551 | 2.340 | 1.120 | 1.215 | 3.900 | 25° |
| 1.375 | 1.375 | 2.040 | 2.125 | 2.312 | 0.815 | 3.622 | 2.091 | 1.531 | 2.697 | 4.725 | 0.551 | 2.418 | 1.154 | 1.154 | 4.100 | 15° |
| 1.500 | 1.500 | 2.192 | 2.250 | 2.750 | 0.837 | 3.622 | 2.091 | 1.531 | 3.177 | 5.315 | 0.551 | 2.786 | 1.185 | 1.185 | 4.500 | 20° |
| 1.625 | 1.625 | 2.317 | 2.375 | 2.750 | 0.841 | 3.671 | 2.091 | 1.580 | 3.177 | 5.315 | 0.551 | 2.786 | 1.052 | 1.173 | 4.500 | 15° |
| 1.750 | 1.750 | 2.442 | 2.500 | 2.937 | 0.862 | 3.671 | 2.091 | 1.580 | 3.337 | 5.475 | 0.551 | 2.907 | 1.200 | 1.200 | 4.625 | 20° |
| 1.875 | 1.875 | 2.567 | 2.625 | 2.937 | 0.837 | 3.671 | 2.091 | 1.580 | 3.297 | 5.475 | 0.551 | 2.982 | 1.152 | 1.175 | 4.625 | 20° |
| 2.000 | 2.000 | 2.677 | 2.750 | 3.062 | 0.852 | 3.671 | 2.091 | 1.580 | 3.450 | 5.906 | 0.689 | 3.108 | 1.200 | 1.200 | 4.900 | 20° |
| 2.125 | 2.125 | 2.817 | 2.875 | 3.437 | 0.840 | 3.671 | 2.091 | 1.580 | 3.819 | 5.906 | 0.689 | 3.346 | 1.013 | 1.163 | 5.375 | 15° |
| 2.250 | 2.250 | 2.942 | 3.000 | 3.625 | 0.837 | 3.671 | 2.091 | 1.580 | 4.030 | 6.475 | 0.689 | 3.466 | 1.185 | 1.185 | 5.500 | 20° |
| 2.375 | 2.375 | 3.067 | 3.125 | 3.625 | 0.852 | 3.671 | 2.091 | 1.580 | 4.030 | 6.475 | 0.689 | 3.466 | 1.200 | 1.200 | 5.500 | 20° |
| 2.500 | 2.500 | 3.192 | 3.250 | 3.875 | 0.852 | 3.671 | 2.091 | 1.580 | 4.280 | 6.725 | 0.689 | 3.716 | 1.173 | 1.173 | 5.800 | 15° |
| 2.625 | 2.625 | 3.317 | 3.375 | 3.875 | 0.837 | 3.671 | 2.091 | 1.580 | 4.280 | 6.725 | 0.689 | 3.716 | 1.158 | 1.158 | 5.800 | 15° |
| 2.750 | 2.750 | 3.442 | 3.500 | 3.937 | 0.837 | 3.671 | 2.091 | 1.580 | 4.405 | 7.100 | 0.689 | 3.871 | 1.171 | 1.171 | 6.000 | 20° |



Standard ISO / ANSI Box Bore 75.0mm - 125mm (2.875" - 5.000")

| Seal CA CD | | ØС | | _ | - | - | _ | | ~: | | | | | | V0 | |
|------------|-------|-------|-------|-------|-------|-------|-------|-------|-------|-------|-------|-------|-------|-------|-------|-----|
| Size | ØA | ØB | Min | Max | D | E | F | G | н | ØI | J | K | L | М | N | Χ° |
| 75.0 | 75.0 | 98.0 | 101.6 | 117.5 | 25.8 | 115.9 | 63.5 | 52.4 | 131.4 | 189.3 | 17.5 | 116.5 | 25.0 | 36.3 | 169.4 | 20° |
| 80.0 | 80.0 | 104.4 | 108.0 | 127.0 | 25.8 | 115.9 | 63.5 | 52.4 | 142.5 | 201.9 | 21.0 | 126.0 | 25.0 | 36.3 | 169.4 | 20° |
| 85.0 | 85.0 | 107.6 | 111.1 | 127.0 | 25.8 | 115.9 | 63.5 | 52.4 | 142.5 | 201.9 | 21.0 | 126.0 | 25.0 | 36.3 | 182.1 | 20° |
| 90.0 | 90.0 | 113.9 | 117.5 | 136.5 | 25.8 | 115.9 | 63.5 | 52.4 | 152.0 | 214.6 | 21.0 | 135.5 | 26.2 | 36.3 | 194.8 | 20° |
| 95.0 | 95.0 | 117.1 | 120.0 | 136.5 | 25.8 | 115.9 | 63.5 | 52.4 | 152.0 | 214.6 | 21.0 | 135.5 | 26.2 | 36.3 | 194.8 | 20° |
| 100.0 | 100.0 | 123.4 | 127.0 | 139.7 | 25.8 | 115.9 | 63.5 | 52.4 | 155.2 | 227.3 | 21.0 | 138.7 | 26.2 | 36.3 | 207.5 | 20° |
| 105.0 | 105.0 | 129.8 | 133.4 | 152.4 | 23.8 | 115.9 | 63.5 | 52.4 | 167.9 | 240.0 | 21.0 | 151.4 | 36.0 | 40.1 | - | 45° |
| 110.0 | 110.0 | 136.1 | 139.7 | 152.4 | 23.8 | 115.9 | 63.5 | 52.4 | 167.9 | 240.0 | 21.0 | 151.4 | 36.0 | 40.1 | - | 45° |
| 115.0 | 115.0 | 142.5 | 146.1 | 165.1 | 23.8 | 115.9 | 63.5 | 52.4 | 180.6 | 252.7 | 24.0 | 164.1 | 36.0 | 40.1 | - | 45° |
| 120.0 | 120.0 | 142.5 | 146.1 | 165.1 | 23.8 | 115.9 | 63.5 | 52.4 | 180.6 | 252.7 | 24.0 | 164.1 | 36.0 | 40.1 | - | 45° |
| 125.0 | 125.0 | 148.8 | 152.4 | 165.1 | 23.8 | 115.9 | 63.5 | 52.4 | 180.6 | 252.7 | 24.0 | 164.1 | 36.0 | 40.1 | - | 45° |
| 2.875 | 2.875 | 3.735 | 3.875 | 4.625 | 1.014 | 4.562 | 2.500 | 2.062 | 5.173 | 7.450 | 0.689 | 4.585 | 0.986 | 1.429 | 6.670 | 20° |
| 3.000 | 3.000 | 3.860 | 4.000 | 4.625 | 1.014 | 4.562 | 2.500 | 2.062 | 5.173 | 7.450 | 0.689 | 4.585 | 0.986 | 1.429 | 6.670 | 20° |
| 3.125 | 3.125 | 3.985 | 4.125 | 4.625 | 1.014 | 4.562 | 2.500 | 2.062 | 5.173 | 7.450 | 0.689 | 4.585 | 0.986 | 1.429 | 6.670 | 20° |
| 3.250 | 3.250 | 4.110 | 4.250 | 5.000 | 1.014 | 4.562 | 2.500 | 2.062 | 5.610 | 7.950 | 0.827 | 4.960 | 0.986 | 1.429 | 7.170 | 20° |
| 3.375 | 3.375 | 4.235 | 4.375 | 5.000 | 1.014 | 4.562 | 2.500 | 2.062 | 5.610 | 7.950 | 0.827 | 4.960 | 0.986 | 1.429 | 7.170 | 20° |
| 3.500 | 3.500 | 4.360 | 4.500 | 5.000 | 1.014 | 4.562 | 2.500 | 2.062 | 5.610 | 7.950 | 0.827 | 4.960 | 0.986 | 1.429 | 7.170 | 20° |
| 3.625 | 3.625 | 4.485 | 4.625 | 5.375 | 1.014 | 4.562 | 2.500 | 2.062 | 5.985 | 8.450 | 0.827 | 5.335 | 1.033 | 1.429 | 7.670 | 20° |
| 3.750 | 3.750 | 4.610 | 4.750 | 5.375 | 1.014 | 4.562 | 2.500 | 2.062 | 5.985 | 8.450 | 0.827 | 5.335 | 1.033 | 1.429 | 7.670 | 20° |
| 3.875 | 3.875 | 4.860 | 5.000 | 5.500 | 1.014 | 4.562 | 2.500 | 2.062 | 6.110 | 8.950 | 0.827 | 5.460 | 1.033 | 1.429 | 8.170 | 20° |
| 4.000 | 4.000 | 4.860 | 5.000 | 5.500 | 1.014 | 4.562 | 2.500 | 2.062 | 6.110 | 8.950 | 0.827 | 5.460 | 1.033 | 1.429 | 8.170 | 20° |
| 4.125 | 4.125 | 5.110 | 5.250 | 6.000 | 0.937 | 4.562 | 2.500 | 2.062 | 6.610 | 9.450 | 0.827 | 5.960 | 1.418 | 1.578 | - | 45° |
| 4.250 | 4.250 | 5.110 | 5.250 | 6.000 | 0.937 | 4.562 | 2.500 | 2.062 | 6.610 | 9.450 | 0.827 | 5.960 | 1.418 | 1.578 | - | 45° |
| 4.375 | 4.375 | 5.360 | 5.500 | 6.000 | 0.937 | 4.562 | 2.500 | 2.062 | 6.610 | 9.450 | 0.827 | 5.960 | 1.418 | 1.578 | - | 45° |
| 4.500 | 4.500 | 5.360 | 5.500 | 6.000 | 0.937 | 4.562 | 2.500 | 2.062 | 6.610 | 9.450 | 0.827 | 5.960 | 1.418 | 1.578 | - | 45° |
| 4.625 | 4.625 | 5.610 | 5.750 | 6.500 | 0.937 | 4.562 | 2.500 | 2.062 | 7.110 | 9.950 | 0.945 | 6.460 | 1.418 | 1.578 | - | 45° |
| 4.750 | 4.750 | 5.610 | 5.750 | 6.500 | 0.937 | 4.562 | 2.500 | 2.062 | 7.110 | 9.950 | 0.945 | 6.460 | 1.418 | 1.578 | - | 45° |
| 4.875 | 4.875 | 5.860 | 6.000 | 6.500 | 0.937 | 4.562 | 2.500 | 2.062 | 7.110 | 9.950 | 0.945 | 6.460 | 1.418 | 1.578 | - | 45° |
| 5.000 | 5.000 | 5.860 | 6.000 | 6.500 | 0.937 | 4.562 | 2.500 | 2.062 | 7.110 | 9.950 | 0.945 | 6,460 | 1.418 | 1.578 | - | 45° |

For sizes above 5.000" / 125mm please contact the AESSEAL® technical department.

With the exception of 5.500", seal sizes from 130mm - 150mm (5.125" - 6.000") are designed to suit specific equipment using modular components. Contact AESSEAL® technical department for dimensional information and availability.

Medium Box Bore

| Seal Size | ØA | ØВ | Ø | iC | _ | F | F | G | | αı. | | V | | м | N | Χ° |
|--------------|-------|-------|-------|-------|-------|-------|-------|-------|-------|-------|-------|-------|-------|-------|-------|-----|
| | | ЮΒ | Min | Max | D | = | r | G | н | ØI | J | K | - | IVI | IN | ^ |
| 35.0-M | 35.0 | 51.8 | 53.0 | 65.0 | 20.6 | 92.0 | 53.1 | 38.9 | 87.6 | 136.5 | 14.0 | 64.7 | 18.9 | 27.3 | 108.0 | 15° |
| 1.125-M | 1.125 | 1.786 | 1.875 | 2.250 | 0.800 | 3.622 | 2.091 | 1.531 | 3.199 | 5.000 | 0.551 | 2.323 | 0.926 | 1.141 | 3.990 | 15° |
| 1.375-M | 1.375 | 2.040 | 2.125 | 2.500 | 0.750 | 3.622 | 2.091 | 1.531 | 3.449 | 5.375 | 0.551 | 2.549 | 0.950 | 1.141 | 4.250 | 15° |
| 1.750-M | 1.750 | 2.567 | 2.625 | 3.125 | 0.900 | 3.671 | 2.091 | 1.580 | 4.449 | 6.750 | 0.551 | 3.500 | 1.178 | 1.178 | 5.480 | 15° |
| 1.875-M | 1.875 | 2.567 | 2.625 | 3.125 | 0.900 | 3.671 | 2.091 | 1.580 | 4.449 | 6.750 | 0.551 | 3.500 | 1.178 | 1.178 | 5.480 | 15° |
| 2.125-M | 2.125 | 2.817 | 2.875 | 3.500 | 1.000 | 3.671 | 2.091 | 1.580 | 4.661 | 7.600 | 0.689 | 3.715 | 1.117 | 1.166 | 6.200 | 20° |
| 2.500-M | 2.500 | 3.317 | 3.375 | 3.875 | 0.950 | 3.671 | 2.125 | 1.546 | 5.411 | 8.225 | 0.689 | 4.525 | 1.181 | 1.181 | 6.700 | 20° |
| 2.625-M | 2.625 | 3.317 | 3.375 | 3.875 | 0.950 | 3.671 | 2.125 | 1.546 | 5.411 | 8.225 | 0.689 | 4.525 | 1.181 | 1.181 | 6.700 | 20° |



Large ISO / ANSI Plus Box Bore

| 35.0 | 35.0 | 51.8 | 73.0 | 77.8 | 18.0 | 92.0 | 50.8 | 41.2 | 87.6 | 136.5 | 14.0 | 64.7 | 26.7 | 29.3 | 108.0 | 15° |
|-------|-------|-------|-------|-------|-------|-------|-------|-------|-------|-------|-------|-------|-------|-------|-------|-----|
| 1.125 | 1.125 | 1.786 | 2.625 | 2.750 | 0.730 | 3.622 | 2.000 | 1.622 | 3.199 | 5.000 | 0.551 | 2.323 | 0.835 | 1.050 | 3.990 | 15° |
| 1.375 | 1.375 | 2.040 | 2.875 | 3.062 | 0.670 | 3.622 | 2.000 | 1.622 | 3.449 | 5.375 | 0.551 | 2.549 | 0.860 | 1.050 | 4.250 | 15° |
| 1.750 | 1.750 | 2.567 | 3.500 | 4.000 | 0.800 | 3.671 | 2.000 | 1.671 | 4.449 | 6.750 | 0.551 | 3.500 | 1.087 | 1.087 | 5.480 | 15° |
| 1.875 | 1.875 | 2.567 | 3.500 | 4.000 | 0.800 | 3.671 | 2.000 | 1.671 | 4.449 | 6.750 | 0.551 | 3.500 | 1.087 | 1.087 | 5.480 | 15° |
| 2.125 | 2.125 | 2.817 | 3.875 | 4.187 | 0.900 | 3.671 | 2.000 | 1.671 | 4.661 | 7.600 | 0.689 | 3.715 | 1.026 | 1.075 | 6.200 | 20° |
| 2.500 | 2.500 | 3.317 | 4.500 | 4.812 | 0.900 | 3.671 | 2.091 | 1.580 | 5.411 | 8.225 | 0.689 | 4.525 | 1.141 | 1.141 | 6.700 | 20° |
| 2.625 | 2.625 | 3.317 | 4.500 | 4.812 | 0.900 | 3.671 | 2.091 | 1.580 | 5.411 | 8.225 | 0.689 | 4.525 | 1.141 | 1.141 | 6.700 | 20° |
| | | | | | | | | | | | | | | | | |

DMSF™ — Seal Support Systems

AESSEAL® high performance barrier fluid systems help to increase plant uptime even further by enhancing the environment in which mechanical seals operate. Many of these barrier fluid systems are patented, which means that the technology is exclusive to AESSEAL®. A small selection of these is shown below, for more information please visit www.aesseal.com/systems.aspx.



SWFF-TF™ — Flow Fuse™ Water Management System

- Flow-sensing shut-off valve Protects the process from barrier fluid contamination upon catastrophic seal failure
- Water regulator Maintains water level and pressure in the vessel
- Automatic re-set facility Protects the mechanical seal from running dry during a process upset
- Thermal relief valve Maintains system pre-set pressure by accommodating any thermal expansion

SW Range (SW2™ and SW3™) — Water Management Systems

- 10 / 25 litre (2.8 / 6.6 gal US) 304 SS vessel construction Suitable for a range of challenging environments
- Water regulator Maintains water level and pressure in the vessel
- Flow indicator Visually alerts the user to an inboard seal failure
- Non-return valve Protects plant water supply from contamination, and maintains vessel pressure in the event of supply interruption
- Available with / without cooling coil Additional heat dump available if required

AES-15™ Systems

- 316 SS vessel construction Suitable for challenging plant environments
- Higher pressure Suitable for a wide range of arduous environments. Vessel design rating 30 barg @ 200°C (435 psig @ 392°F)
- Enhanced modular design Suitable for both American and European site applications
- Cooling coil as standard Increases the surface area available for barrier fluid cooling

FDU™ — Fluid Distribution Unit

- Independent pressurised fluid supply system Removes the expense of piping a pressurised clean water / oil supply to a new area of the plant
- Feeds a number of seal support systems Removes the expense of purchasing one system per seal
- Optional pressure switch and accumulator Enables greater control of water / oil line pressure
- ullet Reduced energy consumption The system can be operated intermittently to reduce energy costs via dead-ended piping

This document is designed to provide dimensional information and an indication of availability. For further information and safe operating limits contact our technical specialists at the locations below.















Use double mechanical seals with hazardous products. Always take safety

- · Guard your equipment
- . Wear protective clothing

UK Sales & Technical advice:

AESSEAL plc Mill Close Bradmarsh Business Park Rotherham S60 1BZ United Kinadom

+44 (0) 1709 369966 +44 (0) 1709 720788 E-mail: seals@aesseal.com

Distributed by:

'Our purpose is to give our customers such exceptional service that they need never consider alternative sources of supply.'

USA Sales & Technical advice: AESSEAL Inc. 355 Dunavant Drive Rockford TN. 37853 USA

Tel· +1 865 531 0192 +1 865 531 0571 Fax: E-mail: usa@aesseal.com